XLERATOR® HAND DRYER

MODELS: XL - BW W GR C SB SI SP OPTIONS: -1.1N (Noise Reduction Nozzle) -H (HEPA Filter) -VOLTAGE (See Chart)





XL-BW White Thermoset Resin (BMC)



XL-W White Epoxy Painted




XL-SI*** Custom Special Image



XL-GR



XL-C Chrome Plated



XL-SP** **Custom Special** Paint



XL-SB **Brushed Stainless** Steel

- Dry time based on third party testing performed by SGS International on standard XLERATOR hand dryer with 0.8 nozzle to 0.2g or less of residual moisture.
- Special Paint powder-coated covers are available in many colors and textures Exclusive digital image technology allows for the addition of company, school or team logos with any color, design or a 'green message'

FOR ARCHITECT/ENGINEER APPROVAL

Job Name Date Model Specified Quantity Variations Specified Customer/Wholesaler

PERFORMANCE

A. Dry Time: 10 Seconds*

B. Wattage: 1490 Watts (Heat On) - 425 Watts (Heat Off)

C. Certifications:

















CONSTRUCTION

A. All covers will be fastened to a base plate by two chrome plated tamper-proof bolts. Cover shall be one of the following:

Die-cast zinc alloy - One-piece, heavy-duty, rib-reinforced, lightweight, unbreakable, rustproof and all exposed surfaces shall be bright chrome plated or finished with chip-proof, electrostatically applied epoxy paint.

Bulk Molding Compound (BMC) - White reinforced thermoset resin. Stainless Steel - with a brushed finish.

Special Image - Digital image applied to die-cast or stainless steel covers using patented Kolorfusion Sublimation Decoration process.

- B. Base plate shall be equipped with (3) 7/8" (22 mm) diameter holes, the bottom one is suitable for use with surface conduit.
- C. All internal parts shall be coated according to Underwriters' Laboratories, Inc. requirements
- D. Entire mechanism shall be internally grounded.

HEPA Filtration System: Filters 99.97% of bacteria at 0.3 microns from the air stream. 1.1 Noise Reduction Nozzle: Lowers decibel level 9 dB by reducing air deflection noise but increases dry time by approximately 3 seconds.

F. Accessories (optional)

Microban® Antimicrobial Wall Guards: 89W (White), 89B (Black), 89S (Stainless) XChanger Paper Towel Retrofit Kit: 40550, 40551 (ADA Height) ADA Recess Kit: 40502

MECHANISM

- A. Motor shall be a thermally protected, series commutated, through-flow discharge vacuum motor/blower (5/8 hp / 20,000 rpm) which provides air velocity of up to 19,000 LFM (linear feet per minute) at the air outlet and 16,000 LFM at the hands (4 inches [102 mm] below air outlet).
- B. Heating element (970 w) is constructed of Nichrome wire and mounted inside the blower housing, thereby being vandal resistant. It shall be protected by an automatic resetting thermostat, which shall open whenever air flow is cut off and shall close when flow of air is resumed. It shall produce an air temperature of up to 135°F (57°C) at a 72°F (22°C) ambient room temperature at the hands (4 inches [102 mm] below air outlet).
- C. Control assembly is activated by an infrared optical sensor located next to the air outlet. The dryer shall operate as long as hands are under the air outlet. Control includes a speed and sound control mechanism, variable heat control with High, Medium, Low and Off settings and a filter sensor which is activated should the filter become clogged. There is a 35-second lockout feature if hands are not removed. Sensor equipped with externally visible Red LED light that flashes error codes to assist in troubleshooting.

LIMITED WARRANTY

The dryer shall be guaranteed to be free from defects for a period of five (5) years. Warranty shall include labor performed at factory as well as the repair or exchange of defective parts, at manufacturer's option.

QUANTITY RECOMMENDATIONS

One dryer for every two washbasins is sufficient for most applications. If restroom traffic is unusually heavy, we suggest one dryer per washbasin in small installations and two dryers for every three washbasins in larger installations. When a 54" washfountain is used, we suggest four to five dryers.

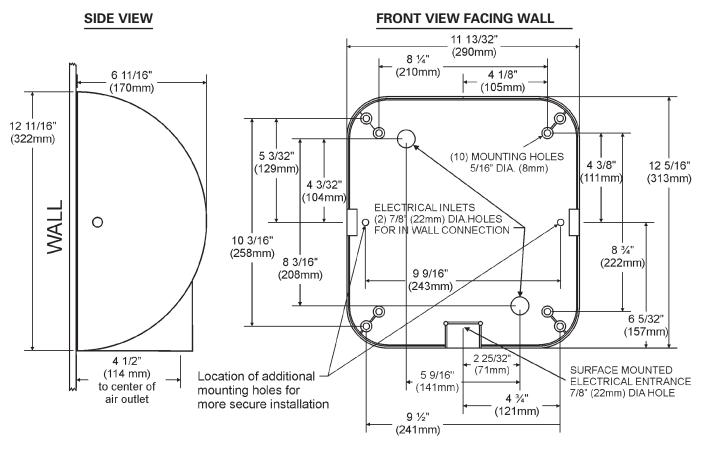
Contractor

Architect

XLERATOR® HAND DRYER

MODELS: XL - BW W GR C SB SI SP OPTIONS: -1.1N (Noise Reduction Nozzle) -H (HEPA Filter) -VOLTAGE (See Chart)





DIMENSIONS

Width 11 ³/₄" (298 mm) **Height** 12 ¹¹/₁₆" (322 mm) **Depth** 6 ¹¹/₁₆" (170 mm)

WEIGHT

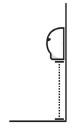
XL-BW: 15 lbs. (6.8 kgs.) **XL-SB**: 16 lbs. (7.26 kgs.) **XL-W, GR, C, SI, SP**: 17 lbs. (7.71 kgs.)

ELECTRICAL

VOLTS	AMPS	WATTS	NO HEAT AMPS	NO HEAT WATTS	HERTZ	
110-120V	11.3-12.2A	1240-1450W	4.3-4.5A	460-530VV	50/60 Hz	c (UL) us
208-277V	5.6-6.2A	1160-1490W	2.0-2.2A	425-500VV	50/60 Hz	c(UL) us
230V	6.1A	1410W	2.2A	500W	50 Hz	Œ

SUGGESTED MOUNTING HEIGHTS from floor to bottom of dryer:

Men	45"	(114 cm)
Women	43"	(109 cm)
Teenagers	41"	(104 cm)
Small Children	35"	(89 cm)
Handicapped	37"	(94 cm)



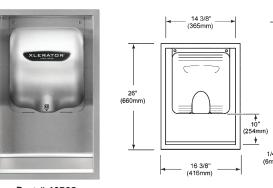
ACTIVATION

MOUNTING

Automatic Sensor Operated

Surface Mounted

OPTIONAL ADA-COMPLIANT RECESS KIT



Part # 40502

DIMENSIONS

Width 16 ³/8" (416 mm) **Height** 26" (660 mm) **Depth** 3 ³/8" (86 mm)

WEIGHT

11 lbs. (4.99 kgs.)

Bottom of recessed wall box should be 10" (254 mm) below suggested mounting height for dryer.

3 7/8" (98mm)

> 24 1/8" (613mm)